## JX 1-110 F10 NT20 (E)





Electric - Qmax 24 m<sup>3</sup>/h - 400 l/min (105 USgpm) - Hmax 16 m (52 ft) Code not yet assigned



Indicative picture of the product

#### **Product Data**

Suction port

Threaded - 1 1/2" ISO 228 (BSP)

Delivery port

Threaded - 1 1/2" ISO 228 (BSP)

24 m<sup>3</sup>/h - 400 l/min (105 USgpm)

Hmax

16 m (52 ft)

Solids handling

20 mm (0.8")

Motor power

1,1 kW - 1,5 HP

Motor type

**IEC** standard

**Cast iron frame** 

Motor brand

**CEMP** 

Weight

47 kg (104 lb)

#### Close-coupled self-priming centrifugal pump with electric motor

#### **Characteristics**

The J series self-priming centrifugal pumps are used in applications where a rapid priming capacity is required from demanding suction heights combined with the ability to transfer and manage polluted fluids, dirty and abrasives with suspended large diameter solids. The system is based on an inspectable pump casing which also acts as a water tank allowing a first quick priming without auxiliary systems, simplifying management of the system and reducing the time for maintenance. Within the physically permitted suction height limits, J pumps are a more comfortable and reliable solution than submersible pumps and vertical submersed impeller pumps. JX pumps include a thermocouple for back-sealing quench fluid temperature measurement. The pumping units in accordance with Directive 2014/34 / EU, have the following identification marking:





### **Benefits**

#### 1) Rapid self-priming

Without foot valve up to a height of 7.5 m (24.5 ft)

#### 2) High resistance

To abrasive liquids which are turbid and sandy

#### 3) Semi-open impeller

High thickness casting impact resistant

#### 4) Wear plate

Easily replaceable stainless steel wear plate, front to the impeller

#### 5) Easy maintenance

Removable front cover for direct access to the impeller

#### **Applications**

#### Industry:

clean, dirty, sandy, muddy, neutral, alkaline, acidic liquids; low viscous petroleum products, solvents even if dirty; milk of lime, caustic soda; washing, cooling, recirculation, smoke scrubbing.

#### Treatment:

pumping polluted corrosive wastewater containing sand, mud or solids in suspension; dosing neutralizing liquids; pumping out settled sludge.

loading and unloading; bilge pumping; washing, firefighting, stripping, sanitary duty and circulation.

#### Agriculture:

surface irrigation; liquid manure oxygenation; transfer and spraying liquid manure or fertilizers; distribution of liquid animal feed; transfer of wine must; washing.

Varisco S.r.I. has certified its Quality, Environment and Safety Management System in accordance with the requirements of the international standard ISO 9001-14001-45001, recognized by the Lloyd Register.

# JX 1-110 F10 NT20 (Ex





#### **PERFORMANCE CURVES**

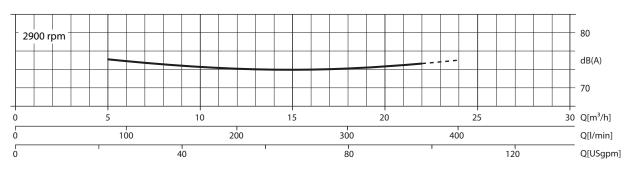
Test according to UNI EN ISO 9906 standard - level 2B Test liquid: clean water, density 1.000 kg/m³ Spherical solids handling: D.20 mm (0.8")

Priming time (2,900 rpm): 26s from 1,5 m (5 ft)

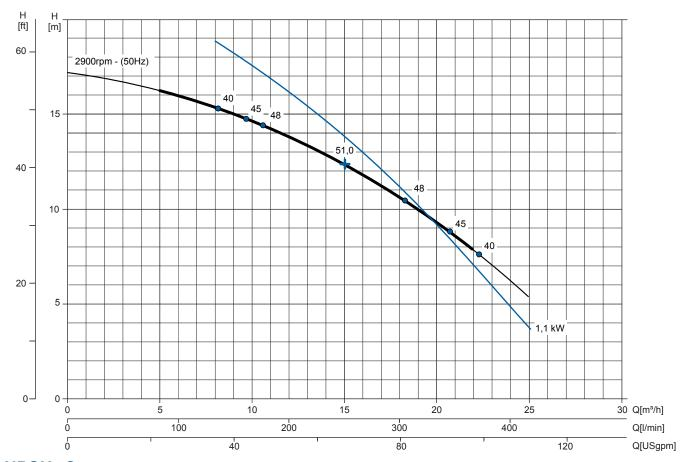
Installed power: 1,1 kW - 1,5 HP (2900 rpm)

#### **Noise Curve**

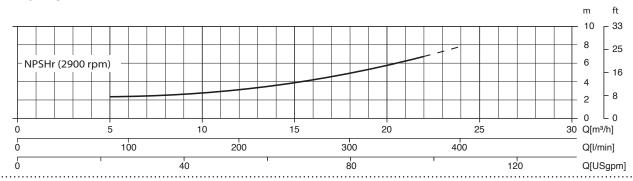
dB(A)=max noise level at 1 m



#### **Multiple Speed Curve**



#### **NPSHr Curve**



# JX 1-110 F10 NT20 🖎



#### **TECHNICAL DATA**

_			
О		m	-
_	u		U

Pump model	J1-110		
Qmax [2,900 rpm]	24 m³/h - 400 l/min (105 USgpm)		
Hmax [2,900 rpm]	16 m (52 ft)		
Suction port	Threaded - 1 1/2" ISO 228 (BSP)		
Delivery port	Threaded - 1 1/2" ISO 228 (BSP)		
Impeller type	Semi-open, 3 vanes		
Solids handling	20 mm (0.8")		
Casing	EN 1561 EN-GJL-200 cast iron		
Impeller	ASTM A351 CF3M stainless steel		
Wear plate	acciaio inox AISI 316L		
Non-return valve	Check-valve, FKM		
Shaft	SAF 2205 stainless steel		
Mechanical seal	Silicon carbide / Silicon carbide		
Elastomers	FKM		
Lubrification	Liquid		
Thermocouple	"J" type - Temperature range from 0° up to 300°C		
Oiler	Glass - Capacity 140 cc		

#### Motor

Mains supply (Three-phase)	220 VD/380 VY ± 5%	230 VD/400 VY ± 5%	240 VD/415 VY ± 5%
Frequency (Nominal speed)	50 Hz ± 2% / 2,900 rpm		
Absorbed current	2,4 A (Y)	2,31 A (Y)	2,25 A (Y)
Starting Current Is/In	6.94	7.6	8.06
Efficiency (100%)	82,8% (IE3)	83% (IE3)	83,1% (IE3)
Model	CEMP		
Standards	IEC 60034-1		
Construction	cast iron, TEFC		
Mounting arrangement	IM 2101 B34		
No. poles	2		
Rated power	1,1 kW - 1,5 HP		
Degree of protection	Ex-db IIB T4 Gb / IP55		
Markings	CE		
Insulation class/Temperature	F/80°K		
Duty type	Continuous - S1		
Temperature sensors	PTC, available as option		

#### Arrangement

Model	Close-coupled N	
Dimensions	171 x 484 x 236 mm (6,73 x 19 x 9,28 ")	
Coating	Polyurethane enamel, average thickness of 100 μm	
Color	RAL 5010 blue (standard)	
Features	Close-coupled with rigid coupling "N"	
Height connection	0,17 m (0,55 ft)	

#### **Optionals**

Flanged ports DN40 PN16 EN1092-1 Type B	cod. 10042789	
Flanged ports 1"1/2 ANSI B16.1 Class 125 R.F.	cod. 10042825	

#### Weight

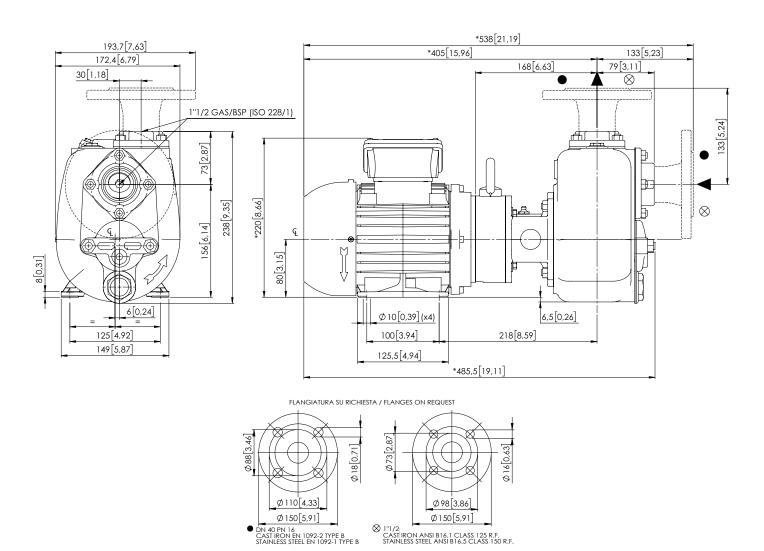
Net weight	47 kg (104 lb)

# JX 1-110 F10 NT20 **Ex**



#### **DIMENSIONS**

mm [in]



#### **PACKAGING DIMENSIONS**

#### **Dimensions**

JX 1-110 F10 NT20 (L x W x H mm) Gross weight (pump + packing) 720 x 270 x 480 + BOX 49 kg (108 lb)

